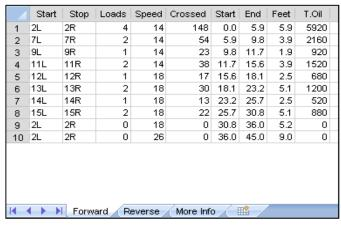
2010 ETBF Women's Championship - 45'




Oil Pattern Distance:45 FeetOil Per Board:40 uLForward Oil Total:13.8 mLReverse Oil Total:8.6 mLVolume Oil Total:22.4 mLForward Boards Crossed:345 BoardsReverse Boards Crossed:215 BoardsTotal Boards Crossed:560 Boards

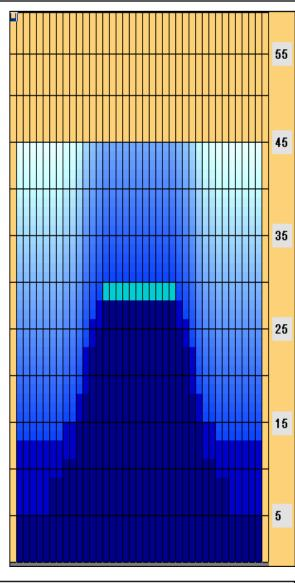


	Start	Stop	Loads	Speed	Crossed	Start	End	Feet	T.Oil
1	2L	2R	0	30	0	45.0	28.0	-17.0	0
2	14L	14R	1	18	13	28.0	25.5	-2.5	520
3	13L	13R	1	18	15	25.5	23.0	-2.5	600
4	12L	12R	2	18	34	23.0	17.9	-5.1	1360
5	11L	11R	1	18	19	17.9	15.4	-2.5	760
6	9L	9R	1	18	23	15.4	12.9	-2.5	920
7	2L	2R	3	14	111	12.9	7.0	-5.9	4440
8	2L	2R	0	14	0	7.0	0.0	-7.0	0

Reverse Brush Drop at 34'







Item	3L-7L:18L-18R	8L-12L:18L-18R	13L-17L:18L-18R	18L-18R:17R-13R	18L-18R:12R-8R	18L-18R:7R-3R
Description	Outside Track:Middle	Middle Track:Middle	Inside Track:Middle	Middle: Inside Track	Middle:Middle Track	Middle:Outside Track
Track Zone Ratio	3.24	1.94	1.05	1.05	1.94	3.24

